# 2019-20 Budget Review 2020-21 Budget Development

Derek Pinto, VP Business & Administrative Services
Rudy Besikof, VP Instruction
January 30, 2020

#### Agenda

- 2019-20 Budget Allocation
- 2019-20 Budget v. Actuals
- 2020-21 CA Demographic and Enrollment Trends
- 2020-21 Budget Augmentation Process
- 2020-21 Budget Development Process
- Proactively Addressing FCMAT Recommendations
- Governor's Budget Proposal: Themes & Community Colleges
- Questions

#### Budget Allocation District & Laney FY 2019-20

Total District Revenue	\$153,025,964
Total Exclusions (Retiree Benefits, OPEB Debt Services, DSPS Contribution)	\$17,209,000
Applicable Revenue	\$135,816,964
Full time Faculty Salaries & Benefits	\$42,086,448
Part time Faculty	\$10,250,680
Available Revenue	\$83,479,836
LANEY	
3 year FTE Rolling Average %	36.92%
Revenue Allocated	\$36,307,182

### Budget vs. Actual FY 19-20

Fund 01	Final Budget	Actual as of Jan. 10 2020	Difference	% Available
Full Time Academic	10,908,549	3,822,221	7,086,328	65%
Academic Admin	1,425,531	636,959	788,572	55%
Other Faculty	1,611,312	873,354	737,958	46%
Part Time Academic	3,152,822	4,583,437	(1,430,616)	-45%
Classified Salary	5,858,633	2,661,887	3,196,746	55%
Fringe Benefits	11,132,681	5,544,187	5,588,494	50%
Books, Supplies, Services	2,385,614	878,648	1,506,966	63%
Total	36,475,142	19,000,694	17,474,448	48%
PT Academic includes:	Final Budget	Actual as of Jan. 10 2020	Difference	% Available
PT Academic includes: Coaches	Final Budget 71,459	Actual as of Jan. 10 2020 47,996	Difference 23,463	% Available 33%
Coaches	71,459	47,996	23,463	33%
Coaches Counselors	71,459 72,280	47,996 36,334	23,463 35,946	33% 50%
Coaches Counselors Department Chairs	71,459 72,280 13,000	47,996 36,334 28,566	23,463 35,946 (15,566)	33% 50% -120%
Coaches Counselors Department Chairs Instructor - Retiree	71,459 72,280 13,000 0	47,996 36,334 28,566 125,881	23,463 35,946 (15,566) (125,881)	33% 50% -120% N/A
Coaches Counselors Department Chairs Instructor - Retiree Instructor-Sub-Daily/Sick	71,459 72,280 13,000 0 25,541	47,996 36,334 28,566 125,881 26,191	23,463 35,946 (15,566) (125,881) (649)	33% 50% -120% N/A -3%
Coaches Counselors Department Chairs Instructor - Retiree Instructor-Sub-Daily/Sick Instructor-Temp/PTime	71,459 72,280 13,000 0 25,541 2,869,529	47,996 36,334 28,566 125,881 26,191 3,927,180	23,463 35,946 (15,566) (125,881) (649) (1,057,651)	33% 50% -120% N/A -3% -37%
Coaches Counselors Department Chairs Instructor - Retiree Instructor-Sub-Daily/Sick Instructor-Temp/PTime Instructor-Temp/Pt-Office Hour	71,459 72,280 13,000 0 25,541 2,869,529 0 51,029	47,996 36,334 28,566 125,881 26,191 3,927,180 302,894	23,463 35,946 (15,566) (125,881) (649) (1,057,651) (302,894)	33% 50% -120% N/A -3% -37% N/A

## Instructional Expenditure FY 19-20 (as of Dec.) Fund 01 and Parcel Tax (Fund 12)

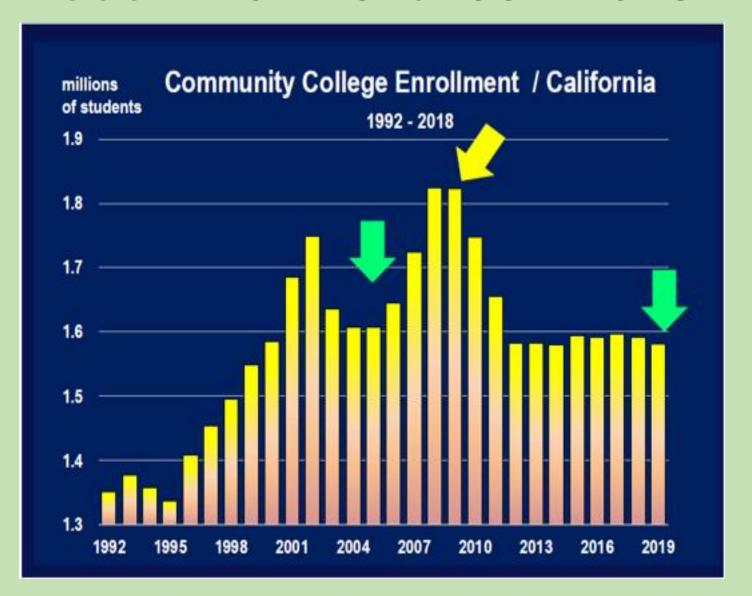
Instructional Expenditure	Budget	Actuals (as of Dec.)	Available
FT Instructor (1101)	10,908,549	3,728,316	7,180,233
PT Instructor (1351)	2,869,529	3,927,180	(1,057,651)
Instructor-Sub-Daily/Sick	25,541	26,191	(649)
Instructor - Retiree	PT Instructor Budget	125,881	0
Instructor-Temp/Pt-Office Hour	0	302,894	(302,894)
Instructional Aides	917,317	404,861	512,456
Instructional Aides (Replace)	Discretionary Budget	12,721	0
Instructional Aides - Student	Discretionary Budget	64,320	0
Instruct Aides-O/T/Perm & Non	Discretionary Budget	244	0
Fund 12 Parcel Tax	2,953,600.00	0	2,953,600

#### California Demographics

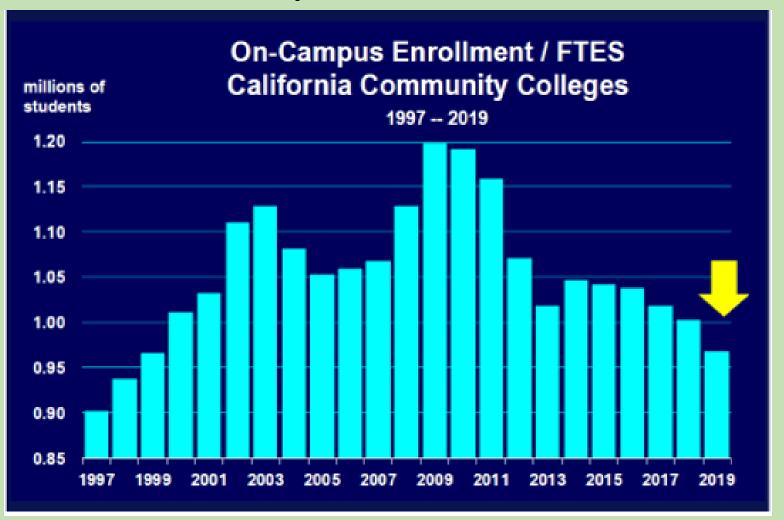
#### CA Demographics are changing

- The fastest growing age cohort is 65+
- □ The largest age cohort is the Millennial generation, born 1980 to 1999 and are now aged 21 to 40
- And because Millennials don't have kids . . . . .
- ... population growth has now slowed to the lowest rate since records have been kept
- Net in-migration to California has turned negative
- ☐ Hispanic population now the dominant ethnicity in California

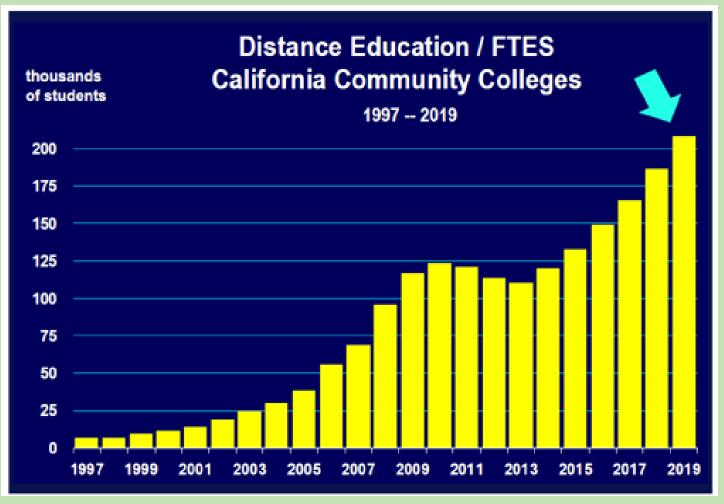
#### CCC Enrollment 1992-2018



#### CCC On-Campus Enrollment /FTES



#### CCC Distance Education/FTES



#### FY 2020-21 FTEF Allocation

YEAR	YEARLY ALLOCATION	SUMMER	FALL	SPRING
2020-21	<b>376.1 FTEF</b> (1880.5-CLASS EQUIVALENT)	37.6 FTEF (188- CLASS EQUIVALENT)	169.2 FTEF (846-CLASS EQUIVALENT)	169.2 FTEF (846-CLASS EQUIVALENT)
2019-20	422.95 FTEF (2114.75-CLASS EQUIVALENT)	44.83 FTEF (224.15-CLASS EQUIVALENT)	201.72 FTEF (1008.6-CLASS EQUIVALENT)	176.4 FTEF (882-CLASS EQUIVALENT)
2018-19	<b>465 FTEF</b> (2325 -CLASS EQUIVALENT)	47 FTEF (235 CLASS- EQUIVALENT)	209 FTEF (1045- CLASS EQUIVALENT)	209 FTEF (1045- CLASS EQUIVALENT)

#### **Moving Forward**

- Schedule within allocations
- SPRING 2020 as reference
- Division Targets for: FTES, COMPLETIONS, PRODUCTIVITY
- Leverage Student-Centered Funding Formula (SCFF) to increase opportunity for completion
- Support Pathways-based planning, Distance Education

#### FY 2020-21 Budget Development

Date	Action (approximate timeframe)	
September- December	<ul> <li>Capture Needs</li> <li>Comprehensive/Annual Program Reviews on select programs and services – collect resource needs</li> </ul>	
	<ul> <li>Review of Actuals</li> <li>Analysis of expenses for last 3 years and current year-to-date spending 2019-20 budget</li> <li>Review position control</li> </ul>	
January- February	<ul> <li>Prioritize Resources</li> <li>Comprehensive Program Review (CPR) Validation process</li> <li>Requests forwarded to allocation committees</li> <li>Committees review and rank priorities requests</li> </ul>	

#### FY 2020-21 Budget Development

Date	Action (approximate timeframe)		
February	<ul> <li>Present Needs &amp; Priorities</li> <li>Resource prioritization committees present ranked recommendations for resource augmentation to Budget Advisory Committees and College Council</li> <li>College President presents college wide needs to District Planning and Budget Committee</li> </ul>		
February- March	<ul> <li>Discuss Recommendations</li> <li>Budget advisory reviews and makes recommendations to College Council</li> <li>College Council reviews recommendations from Budget Advisory Committee</li> </ul>		
April	<ul> <li>Adopt Final Budget</li> <li>College adopts final 20-21 budget</li> <li>President submits budget to District Finance</li> </ul>		

### FY 2020-21 Budget Augmentation Process

Step	Process
1	All operational budgets will be loaded at 90% of previous year
2	10% withheld will create a budget pool to fund current augmentation requests
3	All departments have the opportunity to apply for funding in addition to the 90% rollover through the CPR and APR process
4	Review and prioritize all requests for additional funding based on the rubric, ranked from highest priority to lowest until the budget pool is exhausted
5	Budget Advisory Committee makes recommendation to College Council

### FY 2020-21 Budget Development\*

\*highlighted items denote Laney responsibility

Date	Responsibility	Item
December 20 January 10	All College Departments Governor  Vice Chancellor for Finance & Administration	College Completes Comprehensive/Annual Program Reviews Governor 2020-21 State Budget Proposal released  Review and analysis for PCCD  Budget calendar to Board of Trustees for adoption (AB 6350)
January 21	Vice Chancellor for Finance & Administration	Budget calendar to Board of Trustees for adoption (AP 6250)
January 24	Vice Chancellor for Finance & Administration	Projected Funds for 2020-21 fiscal year based upon Governor's budget proposal reviewed with Planning and Budgeting Council and Chancellor's Cabinet  Draft budget assumptions for Tentative Budget
January 29	Vice Chancellor for Finance & Administration	Review Budget Development Calendar with Chancellor
January 31	College President – Laney College VPs College Deans	Comprehensive/Annual Program Reviews are validated, submitters notified
	Institutional Effectiveness Committee	Requests forwarded to Resource Allocation Committees: Faculty/Classified/Tech/Facilities/IELM for review and prioritization

#### FY 2020-21 Budget Development\*

\*highlighted items denote Laney responsibility

Date	Responsibility	Item
January 31	College President – Laney	Comprehensive/Annual Program Reviews are validated, submitters notified
	College VPs	
	College Deans	
	Institutional Effectiveness Committee	Requests forwarded to Resource Allocation Committees:
		Faculty/Classified/Tech/Facilities/IELM for review and prioritization
February 3	Budget Director	Round 1 position control for 2020-21 fiscal year distribution to colleges
February 3	Chancellor	Prior and current year line item budgets, instruction packets, due dates are distributed to
	Vice Chancellors	Campus Presidents, Business Directors, and Vice Chancellors for distribution to managers
	College Presidents	with budget responsibility
	Business Directors	
	VPAS - Laney	Campus and DAC budget processes determine priorities, reallocation of funds (within
	Budget Director	college), and responsibility managers prepare budget forms for submittal to Budget
		<b>Director</b>
February 6	VPAS - Laney	Distribute discretionary budgets
February XX-21	Resource Allocation Committees	Forward prioritized requests to BAC for review & prioritization
February 18	All Cost Center Managers - Laney	Discretionary budget due back to Business Office
		Review submit to Budget Advisory Council (BAC - Laney)

### FY 2020-21 Budget Development\*

\*highlighted items denote Laney responsibility

Date	Responsibility	Item
March 4	College Council – Laney  College President - Laney	Review of budget (one time only) send to President for review/approval
March 6	College Presidents Vice Chancellors Business Directors VPAS - Laney	Submit discretionary budget worksheets to Budget Director.  Submit round 1 positions control worksheets with any changes to the Budget Director
March 6	VPAS - Laney	Submission of budget to District Budget Director, position control round 1
March 20	Vice Chancellor for Finance Administration Budget Director	2020-21 preliminary budgets submissions are presented to the Planning and Budgeting Council  Round 2 position control worksheets are sent to the College Presidents, Business Directors, VPAS Laney, and Vice Chancellors
April 3	College Presidents Vice Chancellors Business Directors VPAS - Laney	Submit round 2 positions control worksheets revisions to Budget Director
April 6	Budget Director	Load position control and discretionary budgets into ONEPeralta

#### FY 2020-21 Budget Development

Date	Responsibility	Item
May XX	Vice Chancellor for Finance & Administration	Governor May Revision release
May 22	Vice Chancellor for Finance & Administration	Finalizes budget assumptions for the Tentative Budget  Preliminary budget is presented to the Planning and Budgeting Council
June 16	Vice Chancellor for Finance & Administration	Tentative Budget is presented to the Board of Trustees for approval

## Laney Proactively Addressing FCMAT Recommendations

l	Recommendation	Laney Status
•	Develop an internal budget calendar (for processes)	Completed
•	Share the budget calendar with all departments, instead of only posting it on the website	In Progress
•	Consider implementing and adhering to prescribed budget timelines to support and enhance budget development	In Progress
•	Provide ongoing budget training for participatory governance teams, college business offices and district office staff	In Progress
•	Provide ongoing staff development for position control system to human resources, payroll, and budget staff	In Progress
•	Require each college to complete their own reconciliations and submit to the district office for review	In Progress
•	Provide training to staff to properly complete year-end closing practices	In Progress

#### Governor's January Budget Proposal: Themes

- Addressing affordability crisis health care and housing
- Investing in emergency response homelessness and wildfires
- **Promoting opportunity** increased funding for preschool, public schools, and higher education; new Dept. of Early Childhood Development

## Governor's January Budget Proposal: What about Community Colleges?

#### **Expanding and Supporting Apprenticeship Opportunities**

One-time funding to expand work-based learning models and programs

#### **Streamlining Support and Technical Assistance**

- Strong Workforce Project
- Increased funding support for (but not limited to):
  - Zero-Textbook-Cost Degrees Programs (\$10m)
  - Food Pantries (\$11.4M)
  - Expand work-based learning within Guided Pathways (\$20m)
  - Create statewide pilot fellowship program for diverse hiring (\$15m)
    - Purpose: improve faculty diversity through recruitment/mentorship

## Governor's January Budget Proposal: What about Community Colleges?

#### Continued Implementation of the Student-Centered Funding Formula

- No changes to Student Centered Funding Formula (SCFF)
- Formula Oversight Committee recommendation: 1<sup>st</sup> generation college students to be included (future)
- Chancellor's Office will publish preliminary formula funding rates in mid-February

#### Questions?

